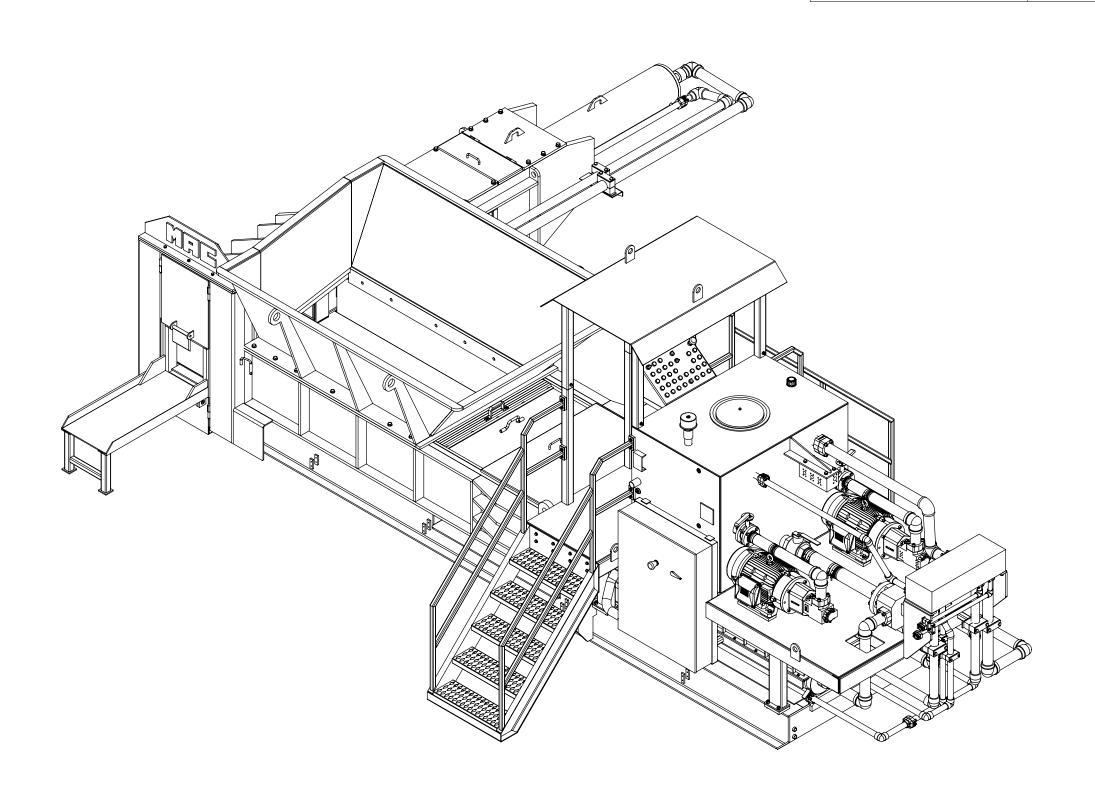
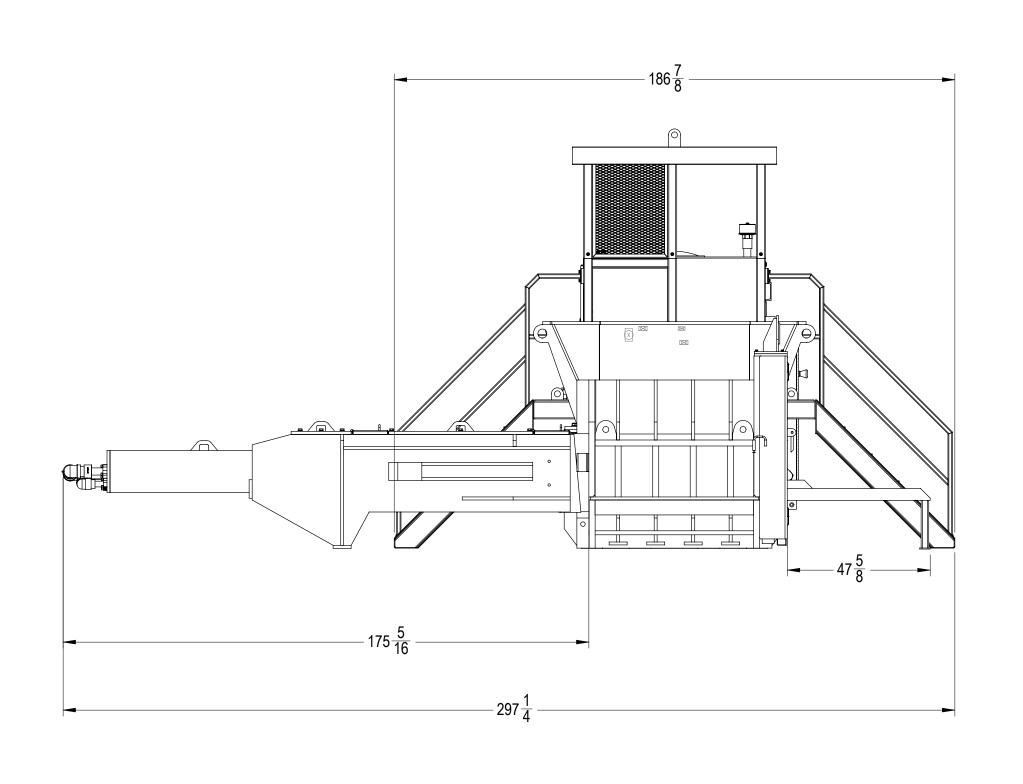
GRANUTECH SATURN SYSTEMS CORP.

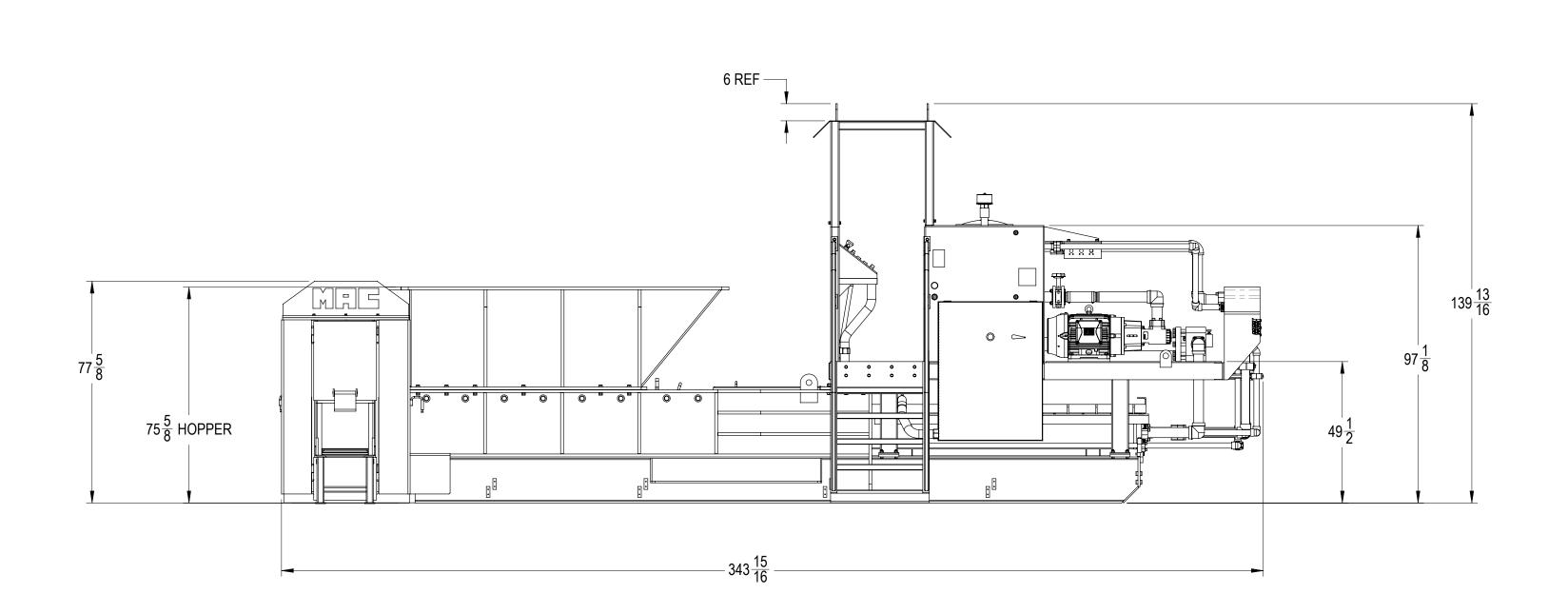
PRECAUTIONARY NOTICE
NO PUBLICATION INTENDED

THIS DRAWING IS THE PROPERTY OF GRANUTECH SATURN SYSTEMS AND INCLUDES CONFIDENTIAL PROPRIETARY INFORMATION AND IS NOT INTENDED

TO BE COPIED IN WHOLE OR IN PART WITHOUT WRITTEN CONSENT OF GRANUTECH SATURN SYSTEMS. ALL PATENT RIGHTS ARE RESERVED.







5200 BALER OVERALL DIMENSIONS

	UNLESS OTHERWISE SPECIFIED, DIMENSIONS ARE IN INCHES. DIMENSIONS IN [] ARE MILLIMETERS. DEBURR AND REMOVE SHARP EDGES.			APPROVALS	DATE						OTE	DM
	DEBURR AND REMOVĒ SHARP EDGES. TOLERANCES ARE:		DRAWN	Russell Glover		201 FA	DI EAST SHADY GROVE ROAD GRAND PRAIRIE, TEXA					
	FRACTIONS	DECIMALS	DIVAVIII			ZUTEA	SI SHADI GR		RAND P	KAIKIE, IE	:XAS	75050
	±1/16 0.X			-				Please fill				
	ANGLES 0 V		CHECKED					in the Custom Pro	perties	3		
		$\begin{array}{c} \times \times$	ENGINEED	-				for this drawi	ng			
	SURFACE ROUGHNESS	SIMILAR TO	ENGINEER			SIZE	DWG NO.					REV
	125		THIRD ANGLE PROJECTION	PRODUCT	PROJECT	D		D01974-	00			
NEXT ASSEMBLY		WEIGHT 73969.34946075 LBS		-	GSS-	SCAL	.E 1:32	DO NOT SCALE DRA	AWING	SHEET	1 OF	F 1